1 4

Fund Management: DJE Kapital AG					
Fund Manager	Dr. Jens Ehrhardt				
Responsible Since	30/04/1998				
Co-Fund Manager	Peter Lechner				
Responsible Since	15/02/2022				
Minimum Investment	-				
Fund Facts					
ISIN	LU0087412390				
WKN	974515				
Bloomberg	DWCARFC LX				
Reuters	DWS1TJX.D				
Asset Class	Fund EUR Cautious Allocation - Global				
Minimum Equity	none				
Partial Exemption of Income ¹	none				
Investment Company ²	DWS Investment S.A.				
Fund Management	DJE Kapital AG				
Type of Share	retention ²				
Financial Year	01/07 - 30/06				
Launch Date	30/04/1998				
Fund Currency	EUR				
Fund Size (18/04/2024)	633.84 million EUR				
Ongoing Charges p.a. (30/06/2	020) 1.40%				

This sub-fund/fund promotes ESG features in accordance with Article 8 of the Disclosure Regulation (EU Nr. 2019/2088).³

Ratings & Awards⁴ (28/03/2024)

۰

Best Asset Manager 2023

2nd place out of 326 funds in the category "Defensive" in the ranking of Wirtschaftswoche and MMD

1 | The fiscal treatment depends on the personal circumstances of the respective client and can be subject of change in the future.

DWS CONCEPT DJE ALPHA RENTEN GLOBAL LC

INVESTMENT STRATEGY

This fund focuses its investments on bonds from domestic and foreign issuers, participation certificates, convertible bonds and warrant bonds. Domestic and foreign stocks may comprise up to 20% of fund assets. This level can be tactically increased by 10% through the use of derivatives. Overall the fund maintains a balanced mix of securities with the goal of achieving a reasonable return. The focus of investments is on high-quality bonds. In selecting equities, the fund managers analyse companies using quantitative and qualitative criteria.

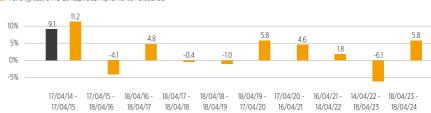
PERFORMANCE IN PERCENT SINCE INCEPTION (30/04/1998)



ROLLING PERFORMANCE OVER 10 YEARS IN PERCENT

■ Fund (net) in consideration with the maximum issue surcharge of 2.00%

Fund (gross) DWS Concept DJE Alpha Renten Global LC



Data: Anevis Solutions GmbH, own illustration.

As at: 18/04/2024

PERFORMANCE IN PERCENT

	MTD	YTD	1 Yr	3 Yrs	5 Yrs	10 Yrs	Since Inception
Fund	-0.55%	2.00%	5.82%	1.21%	11.98%	23.40%	166.91%
Fund p.a.	-	-	-	0.40%	2.29%	2.12%	3.85%
Data: Anevis Solu	utions GmbH, own il	lustration.				1	As at: 18/04/2024

The Funds are actively managed by DJE and, where a benchmark index is indicated, without reference to it. The presented charts and tables concerning performance are based on our own calculations according to the gross performance (BVI) method² and illustrate past development. Past performance is not indicative for future returns. The BVI method takes into account all costs incurred at the fund level (e.g. management fees), the net performance and the issue fee. Additional individual costs may be incurred at the customer level (e.g. custodian fees, commission and other charges). Model calculation (net): an investor wishes to purchase shares for Euro 1,000. With a maximum issue surcharge of 2.00%, he has to spend a one-off amount of Euro 20.00 when making the purchase. In addition, there may be custodian costs that reduce performance. The custodian costs are decided by your bank's price list and service charges

^{2 |} see also on (www.dje.de/DE_en/fonds/fondswissen/glossar)

 $^{3\}mid$ see also on (www.dje.de/en-de/company/about-us/Invest-sustainably/)

^{4 |} Awards and many years of experience do not guarantee investment success. Sources on homepage (https://www.dje.de/en-de/company/about-us/awards--ratings/2023/)

^{5 |} see page 4

2 4

Asset Allocation in Percent of Fund Volume

Bonds	76.80%
Stocks	18.50%
Cash	2.30%
Funds	0.80%
	As at: 31/01/2024

The asset allocation may differ marginally from 100% due to the addition of rounded figures.

Top Countries in Percent of Fund Volume

United States	32.40%
Germany	23.30%
Other Countries	10.60%
Italy	8.20%
Finland	6.40%
	As at: 31/01/2024

Fund Prices per 18/04/2024

Bid	136.47 EUR
Offer	139.21 EUR

Fees

Initial Charge	2.00%
All-in fee p.a.	1.35%

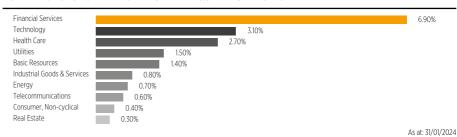
Risk Class (SRI 1-7)¹

Low Risk			High Risk	

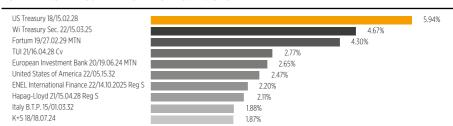
1	2	3	4	5	6	7

DWS CONCEPT DJE ALPHA RENTEN GLOBAL LC

TOP TEN SECTORS IN PERCENT OF THE EQUITY PORTFOLIO



TOP TEN HOLDINGS IN PERCENT OF FUND VOLUME



When buying a fund, one acquires shares in the said fund, which invests in securities such as shares and/or in

As at: 29/02/2024 bonds, but not the securities themselves.

RISK MEASURES1

Standard Deviation (1 year)	3.95%	Maximum Drawdown (1 year)	-2.88%
Value at Risk (99% / 20 days)	-2.49%	Sharpe Ratio (1 year)	0.30

As at: 18/04/2024

MONTHLY COMMENTARY

The fund management extended the duration of the bonds over the course of the month in order to participate in the price increase on the bond side. The average remaining term of the bonds (including derivatives) was 3.67 years at the end of the month and was therefore slightly longer compared to the end of February (3.02 years). A German federal bond and a short US government bond were reduced in the fund's basic portfolio. Furthermore, profits were realized on a bond from the renewable energy sector. On the other hand, the travel sector was further expanded by strengthening the existing arrangement. Due to the positive equity sentiment, the equity quota has been increased. At the sector level, positions were built up in companies from the technology and pharmaceutical sectors. Utilities and travel stocks were also purchased. The weighting of logistics stocks has been reduced. At the end of March, the equity quota including derivatives was 29.46%, significantly higher compared to the previous month (22.34%). The US dollar exposure was not hedged. The DWS Concept DJE Alpha Renten Global was able to benefit from the positive market environment and achieved a monthly performance of 1.87%.

3 4

Target Group

The Fund is Suitable for Investors

- + with a medium to long-term investment horizon
- + who seek broad investment diversification to reduce risk
- + who wish to reduce risk compared to a direct investment

The Fund is not Suitable for Investors

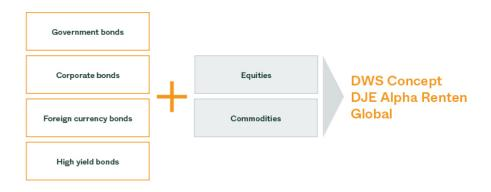
- with a short-term investment horizon
- who seek safe returns
- who are not prepared to accept increased volatility

DWS CONCEPT DJE ALPHA RENTEN GLOBAL LC

INVESTMENT APPROACH

The fund takes advantage of the cyclical interplay between the asset classes bonds and equities. The focus is on international bonds, both corporate and government bonds, in various currencies. The fund also takes advantage of selected opportunities on the equity markets. This allows it to diversify when bonds are temporarily weak and to achieve a positive long-term performance. The allocation between equities, bonds and cash as well as the analysis of the equity and bond markets is based on the FMM method, the proven investment approach of DJE Kapital AG (for more information on the FMM method, please visit www.dje.de). The broad diversification across different asset classes forms the basis for a favourable risk/return ratio.

KEY INVESTMENT COMPONENTS



Source: Bloomberg

OPPORTUNITIES AND RISKS

Opportunities

- + Participation in a balanced portfolio of equities, bonds and foreign currencies
- + The fund frequently makes full use of the equity investment option to profit from rising equity markets
- $+ \ \, {\hbox{Our professional team takes advantage of the opportunities offered by volatile markets}}$

Risks

- Equity prices may exhibit relatively strong fluctuations depending on market conditions
- Issuer country and credit risks as well as currency risks
- Price drops in the money and capital markets when interest rates rise

4 4

DJE Kapital AG

DJE Kapital AG is part of the DJE Group, can draw on around 50 years of experience in asset management and is today one of the leading bank-independent financial service providers in German-speaking Europe. Our investment strategy, both in equities and bonds, is based on the FMM method developed in-house: a systematic analysis which takes three views on securities and the financial markets – fundamental, monetary and market-technical. DJE follows sustainability criteria when selecting securities, takes into account selected sustainable development goals, avoids or reduces adverse sustainability impacts and is a signatory to the United Nations "Principles for Responsible Investment".

Signatory of:



Contact

DWS Investment GmbH Tel.: +49 69 910-12371 E-Mail: info@dws.de www.dws.de

DJE Kapital AG Tel.: +49 89 790453-0 E-Mail: info@dje.de www.dje.de

DWS CONCEPT DJE ALPHA RENTEN GLOBAL LC

LEGAL INFORMATION

This is a marketing advertisement. Please read the prospectus of the relevant fund and the PRIIPsKID before making a final investment decision. This also contains detailed information on opportunities and risks. These documents can be accessed free of charge in English at www.dws.com under the relevant fund. A summary of investor rights can be accessed in English free of charge in electronic form on the website at www.dws.com/footer/legal-resources/. The funds described in this marketing announcement may have been notified for distribution in different EU Member States. Investors should note that the relevant management company may decide to discontinue the arrangements it has made for the distribution of the units of your funds in accordance with Directive 2009/65/EC and Article 32a of Directive 2011/61/EU. All information published here is for your information only, is subject to change and does not constitute investment advice or any other recommendation. The sole binding basis for the acquisition of the relevant fund is the above-mentioned documents in conjunction with the associated annual report and/or the semi-annual report.

The source of all information and responsibility for its content and preparation lies with DJE Kapital AG, unless otherwise stated. The Management Company and Distributor of the Fund is DWS Investment GmbH. The statements contained in this document reflect the current assessment of DJE Kapital AG. The opinions expressed are subject to change without notice. All information in this overview has been provided with due care in accordance with the state of knowledge at the time of preparation. However, no guarantee or liability can be assumed for the correctness and completeness.

^{5 | 2024} Morningstar, Inc. All Rights Reserved. The information contained herein: (1) is proprietary to Morningstar and/or its content providers; (2) may not be copied or distributed and (3) is not warranted to be accurate, complete or timely. Neither Morningstar nor its content providers are responsible for any damages or losses arising from any use of this information. Past performance is no guarantee of future results.